

## **Noridian Medicare Portal**

Elizabeth Barton April 2016



## **Disclaimer**

This information release is the property of Noridian Healthcare Solutions, LLC. It may be freely distributed in its entirety, but may not be modified, sold for profit or used in commercial documents.

The information is provided "as is" without any expressed or implied warranty. While all information in this document is believed to be correct at the time of writing, this document is for educational purposes only and does not purport to provide legal advice.

All models, methodologies and guidelines are undergoing continuous improvement and modification by Noridian and the Centers for Medicare & Medicaid Services (CMS). The most current edition of the information contained in this release can be found on the Noridian website at www.noridianmedicare.com and the CMS website at www.cms.gov.

The identification of an organization or product in this information does not imply any form of endorsement.

CPT codes, descriptors, and other data only are copyright 2015 American Medical Association (or such other date of publication of CPT). All Rights Reserved. Applicable FARS/DFARS apply.



## **Agenda**

- Endeavor Background
- Noridian Medicare Portal Launched
- Functionality Available
- Registration Process and Challenges
- Portal Resources



## **Endeavor Background**

- One of first MAC portals in 2008
  - Added Jurisdictions as we won contracts
  - Added functionality; often the first offered by any MAC
- It's time for a change!
  - Capacity and Performance Issues
  - Registration Validity Concerns
- All Endeavor Access Removed May 1, 2016



### **Noridian Medicare Portal Launched**

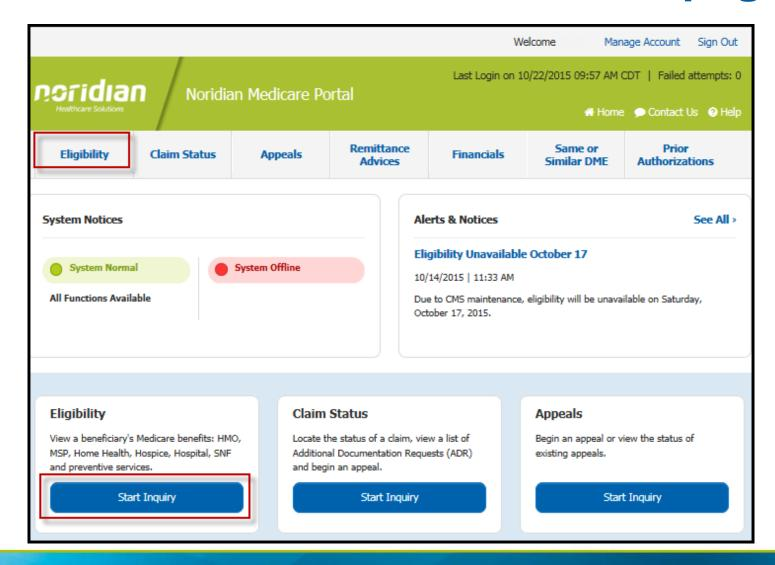
- Worked with CMS Approval Completed November 2015
  - Portal Still Free; Still Secure
- Select Group Registered and Tested December; Expanded in January
- Full Launch February to all Providers
  - Website (User Manuals, Tutorials)
  - Postcards
  - Webinars
  - Emails



# Noridian Medicare Portal Functionality

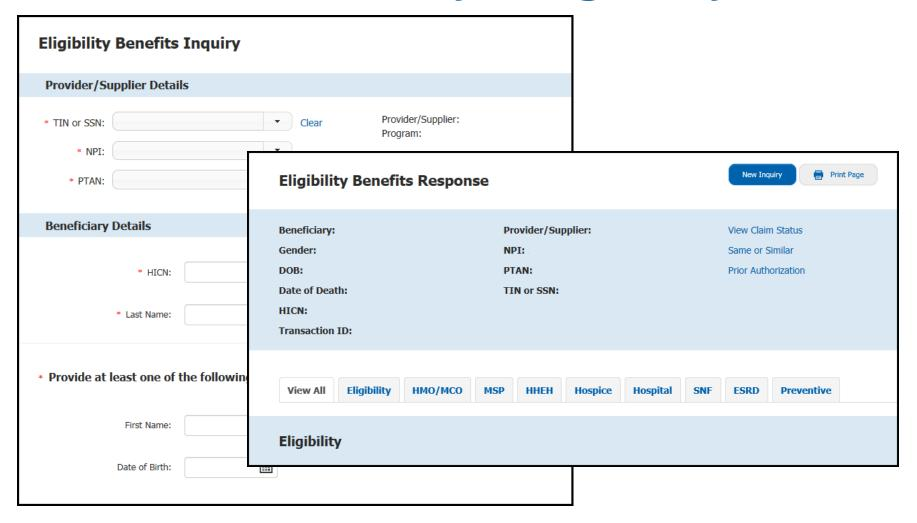


## Noridian Medicare Portal: Homepage



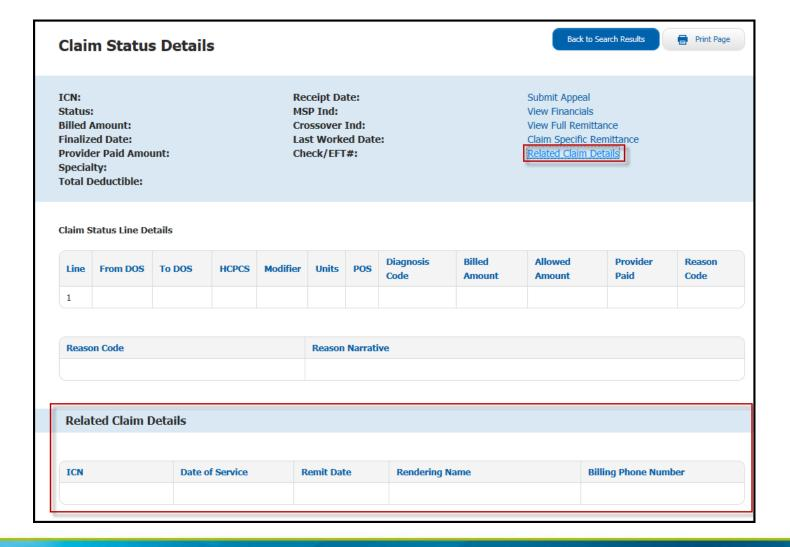


## **Functionality: Eligibility**



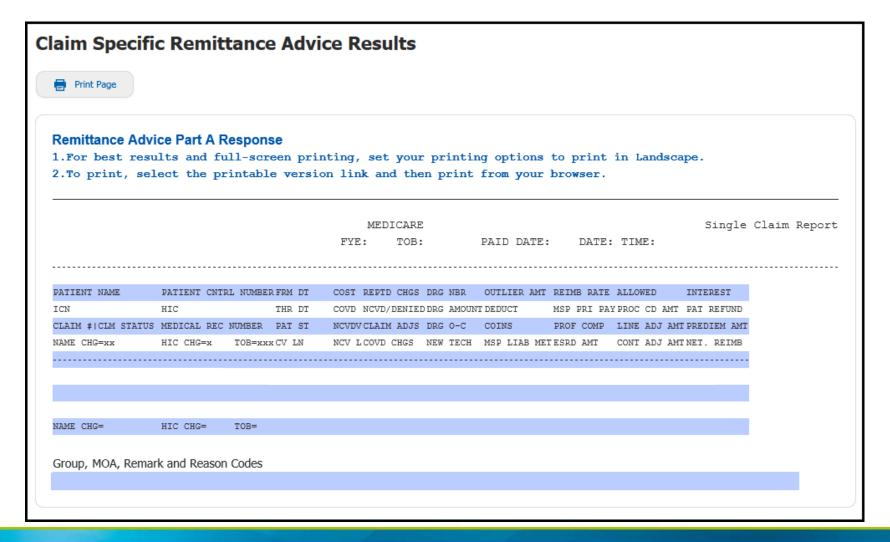


## **Functionality: Claim Status**



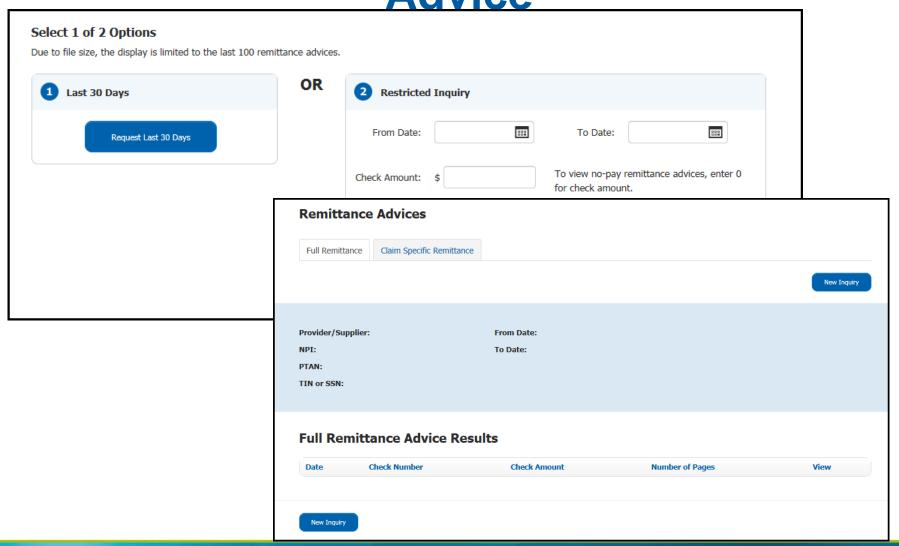


## Functionality: Claim-Specific Remittance Advice



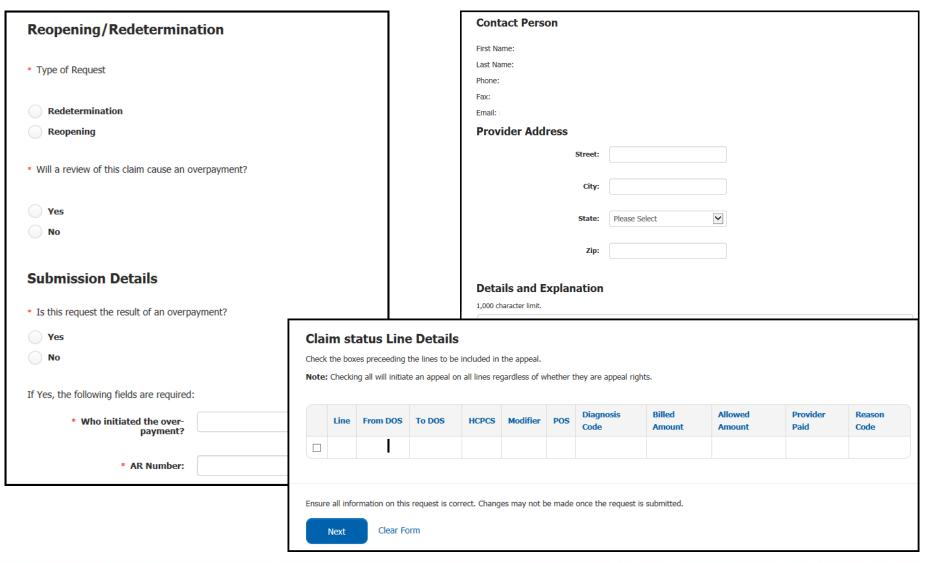


Functionality: Part B Full Remittance
Advice





## Redetermination Submission (1 of 4)



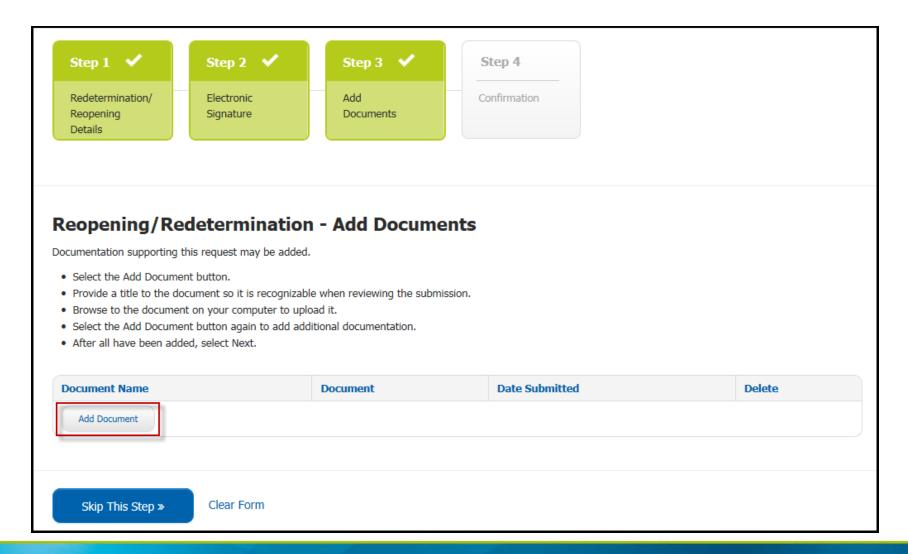


## Redetermination Submission (2 of 4)

### Reopening/Redetermination - Electronic Signature All redetermination request should include supporting documentation for the submitted determination. The next page will allow you to browse and upload documents to accompany this appeal. **Electronic Signature and Attestation** Attestation Do not submit this request again. The review will be conducted within 60 calendar days of receipt. If the determination is a full reversal, the Remittance Advice (RA) and Medicare Summary Notice (MSN) are notifications of the decision. If the determination is partially favorable or unfavorable, a letter is written to the appellant or representation explaining the decision and further appeal rights. By signing this document, the appellant bears the responsibility for the authenticity of the information being attested to and acknowledges all responsibility in regard to the content of the data. This includes data submitted on this form and all supporting documents which may be submitted to this request. \* Signatory Name: \* I have read the attestation and agree. Cancel Submit



## Redetermination Submission (3 of 4)





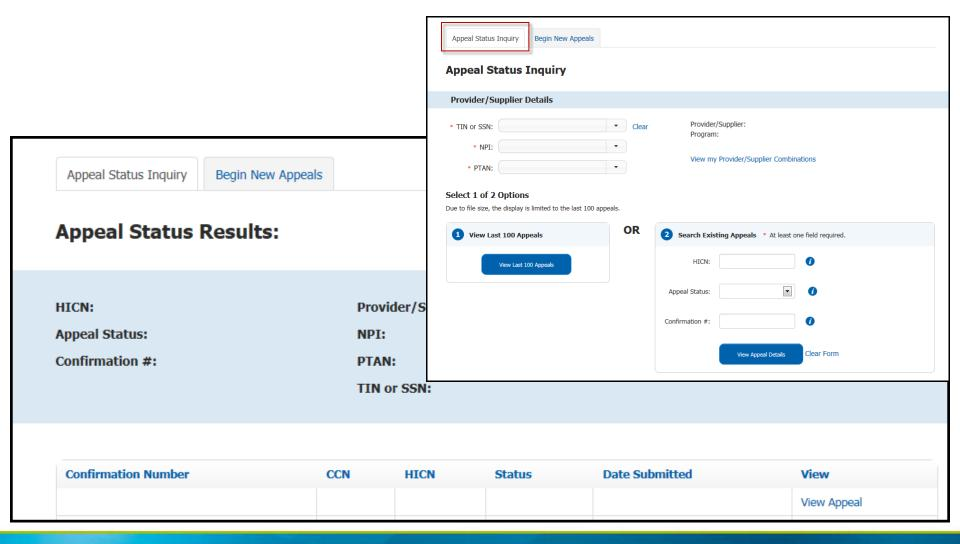
## Redetermination Submission (4 of 4)

Attestation					
The request was successfully submitted. Print a copy of this request and save it for your records. A full summary of the request will not be offered after leaving this page. A confirmation number will guarantee the most accurate inquiry results.					
Confirmation Number:		Beneficiary:			
Status:		Gender:			
Submitted:		DOB:			
Provider/Supplier:		HICN:			
NPI:					
PTAN:					
TIN or SSN:					
Medicare Contract:					
Receipt Date:		ICN:			
MSP Ind:		Status:			
Crossover Ind:		Billed Amount:			
Last Worked Date:		Finalized Date:			
Check/EFT #:		Provider/Supplier Paid Amount:			
		Speciality:			
		Total Deductible:			
Added Documentation					
Document Name	Date Submitted		View		
			View Document		
Add Document					

NOMEDIA PARTITION NO PROPERTY AND THE PROPERTY OF THE PROPERTY



## **Functionality: Appeal Status**





## Functionality: Financial Checks/Payment Floor

Pending Claims		Month-to-Date Claims	
Number of Pending:		Number of Claims:	
Submitted Amount:		Month-to-Date Paid Amount:	
Claims Approved-to-Pay Claims Year-to-Date			
Number of Claims:		Number of Claims:	
Approved-to-Pay Submitted Amount:		Year-to-Date Amount:	
cent Check Issued the most recent 50 checks are offered t	hrough Noridian Medicare Portal. The Con	tact Center can assist you if older information is required.	
neck Number	Check Amount	Issue Date	



# Noridian Medicare Portal Registration Process and Tips

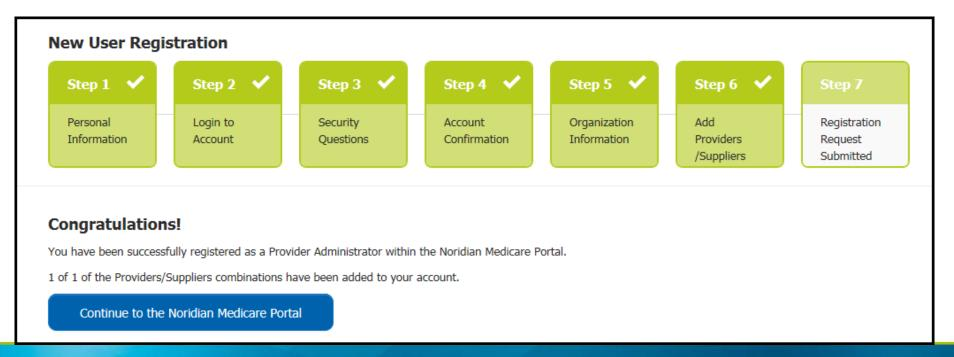
### **Noridian Medicare Portal Roles**

Role	Description	Limit
Provider Administrator	This role is responsible to review and approve/deny of End User registration and data access requests and Vendor Administrators. The Provider Administrator does not have access to functionality.	Soon 25 per Tax ID Each TIN can Only have 5 PAs
Provider End User	The Provider End User role uses the portal functions for the provider accounts they were authorized to access.	No Limit
Vendor Administrator	An administrative role only without access to portal functions or data. This role is responsible to review and approve/deny of Vendor End User registration requests.	Two per combination
Vendor End User	The Vendor End User role uses the portal for the provider accounts and functions they were authorized to access.	No Limit
Dual Role	Access to both Provider Administrator and End User. Currently for Provider Administrators only, CMS did approve expansion to vendors.	Total of 25 or less employees



## 7-Step Registration Process (1 of 2)

- 7 Steps: Create User Name, Verify Email, Create Security Questions, Org size, NPI Entry, Confirmation
- Provider Administrators auto-approved
- End Users approved by Provider Administrator
- Dual Role Provider Administrators getting End User Inquiry Approved by Noridian Staff





## 7-Step Registration Process (2 of 2)

### Adding Provider/Supplier Information Enter the required information. A maximum of 25 providers/suppliers can be entered manually. If more than 25 providers/suppliers are needed, a .CSV file can be uploaded in Option 2 or manual entry can continue once logged into your account. Note: The .CSV file upload option is not available for Provider Administrators. Things to think about when adding providers Enter only Group NPI/PTAN/TIN or SSN. Individual combinations will not be accepted. · Your data is not saved or validated on this page until "Save and Continue on to Next Step" is selected. Add Providers/Suppliers Manually (\* Required Fields) \* Trading Partner ID 🕡 Medicare Program **~** Please Select \* Check Number \* Check Amount \* NPI PTAN \* TIN or SSN Add Another Provider/Supplier Copy Last Provider/Supplier



## **Registration Challenges**

- CEDI-issued Submitter ID/Trading Partner ID Unknown to Suppliers
  - Alternative for Registration <u>Published</u> 4/12
  - Ability to Skip for Now May need to go back after CR9593 Related CEDI Files Are Discussed
- Provider Administrators; Want 25 not 5 TINs
- Vendor Administrators; Want Dual Role
- Endeavor "grandfathered" Did Not Require EDI Registration
  - New Portal Does Require EDI Registration
- Endeavor Allowed Termed NPIs
  - New Portal does not



## Noridian Medicare Portal Resources



### Resources

Browse by Topic

Browse by Specialty Fees & News

Fee Schedules, Articles, Bulletins ... Policies

LCDs, NCDs, MolDX, Coverage Articles... CERT & Reviews

Medical Review, Recovery Auditor... Education & Outreach

Training Events, Materials, ACTs... Enrollment

Enroll, Opt Out, Make Changes, Revalidate... Forms

Downloadable Forms and Links...

JE Part B / Browse by Topic / Noridian Medicare Portal



View Noridian Medicare Portal Workshop Online

### **BROWSE BY TOPIC**

Advance Beneficiary Notice of Noncoverage (ABN)

Appeals

Claim Submission

**Documentation Requirements** 

Drugs, Biologicals and Injections

Durable Medical Equipment (DME)

Electronic Data Interchange

### Noridian Medicare Portal Registration

Providers are encouraged to attend one of the many web-based workshops being offered prior to registering for the new Noridian Medicare Portal. The portal is available at https://www.noridianmedicareportal.com.

These three steps will help your registration process smoothly.

- 1. Identify Provider Administrator. Provider Administrator must be registered before any associated End Users may register
- 2. Ensure your EDISS Connect account is accurate. Electronic Data Interchange (EDI) issued Trading Partner/Submitter ID will be required (Part A and B only)
- 3. Contact Interactive Voice Response (IVR) to retrieve a check number and amount. Check information may not be the same as it appears on Remittance Advice (RA)

Last Updated Mar 14, 2016

#### Noridian Medicare Portal

View the different value offered in the Navidieu Madieur Deutel Jesia van

#### Noridian Medicare Portal Resources

Accounts and Passwords

Contact Us at 855-609-9960

Dual Role

New User Registration

Registration Checklist

User Manual: Administrators

User Manual: End Users

#### Educational Resources

Register for a Workshop

Appeal Status [7] (3 min.)

Appeal Submission [7] (5 min.)

Automatic Password Reset 2 (2 min.)

Claim-Specific Remit [2] (2 min.)

Claim Status [7 (7 min.)

Eligibility F. /7 min



## **Thank You**